
## My New School

Name:



#### **Meet the Inclusion Staff:**




**Ms Hussain** BCS Teacher




**Ms Warren**Pastoral Mentor



**Ms Fernandez**Pastoral Mentor



**Ms Dixon**Pastoral Mentor



Ms Flint
SEND and Pastoral
Admin



Ms Bashir TA and Link Worker



Ms Fenteng
TA and Link
Worker



Ms Richardson TA and Link Worker



Ms Staicu
TA and Link
Worker



Ms Sief
TA and Link
Worker



Ms Zadeng
EAL Intervention
TA and link
worker



Ms Williams
TA and Link
Worker



Mr Aggrey
TA and Link
Worker



Ms Fitzgerald
TA and Link
Worker



Ms Hutton TA and Link Worker



Ms Sakaliene Respite and Reintegration Mentor



Ms Markovitch EAL Intervention TA and link worker



**Ms Lamba**BCS Teacher



Ms Miah SENCo and Inclusion Lead



Ms English
SLT Line Manager
for Inclusion

#### **Key Staff**



Ms Hornig
Head of Year 7



Ms Hussain BCS Teacher



**Ms Warren**Pastoral Mentor



Ms Miah SENco



**Ms Dixon**Pastoral Mentor



**Ms Fernandez**Pastoral Mentor



**Ms English** Assistant Principal



**Ms Mayet** Assistant Principal



**Ms McDermott** Assistant Principal



**Ms Matharu** Assistant Principal



**Mr Macleod** Co-Head Teacher



Mr Ansell Co-Head Teacher



**Mr Mackintosh** Executive Principal

Dear Parent/carer.

We are delighted that you and your child are joining The Forest Academy in September 2024.

We are a small and caring school and we are completely committed to supporting our students through their secondary education. We have high aspirations for all of our students and do everything that we can to help them achieve great qualifications and experiences to support progression to the next phase of their education.

We want our students to be:

- Successful learners who enjoy learning make progress and achieve their full potential.
- Confident individuals who are able to lead safe, healthy and fulfilling lives
- Responsible citizens who make a positive contribution to society

We have a great, well-rounded curriculum where students study a broad range of subjects across years 7-9 before specialising in year 10 and 11. Our extra-curricular provision is substantial and wideranging, and we have a high-quality personal development programme, which students study throughout their time with us.

We are part of Beacon Multi Academy Trust, which includes Beal High School and Beacon Business Innovation Hub, as well as our outstanding teacher training provision (NELTA) that trains the teachers of the future. We work together, sharing good practice, resources and expertise. We have a joint sixth form with Beal High School, and students at The Forest Academy are guaranteed progression to Beal 6th form.

To find out more about the school, please visit <a href="https://www.theforestacademy.org/">https://www.theforestacademy.org/</a>

To learn about our curriculum, click on the 'year groups' tab at the top of the website.

Our excellent transition programme, with a Y7 only playground, a carefully planned pastoral programme and induction will ensure your child makes a successful start to your child's secondary education. We work really closely with all of our feeder primary schools to ensure that students study a coherent curriculum which builds on their knowledge and skills from year 6 and that they are well known and supported from the day they start at The Forest Academy.

We look forward to welcoming you and your child to the school.

Kind regards,



Mr Ansell Co-Principal

#### A tour of our school:

#### Virtual Tour <a href="https://www.youtube.com/watch?v=kMQWesfzlXM">https://www.youtube.com/watch?v=kMQWesfzlXM</a>

#### **Main Entrance**




#### **Reception**



#### **Uniform**



#### **Entrance to the Canteen**




#### Inside the canteen





**Well Being Room** 





**BCS: Beacon Communication School** 

#### **Entrance**



#### **BCS Corridor**










#### **Base Room**



#### **Small reaching rooms**









#### **Year 7 and BCS Play Area**





#### **Library**



#### **Foyer and Hall**



Maths & Science



**Technology and MFL** 



**Main Playground** 





#### Premises Manager Lodge Main Entrance WC Car Park CAR PARK Reception 7 FIRE EVACUATION PLAN LIBRARY CRUSH HALL Assembly Drama Studio 1 Stage Hall Music HOY Garden sto Olice EXAMS Y7 ARE 35 Science Office Room 24 52 Science Toilets BCS BCS ACCESS Any person discovering a fire: 1. Sound the alarm 2. Leave the building by the designated route 3. Report to assembly point Do not return to the building for any reason until authorised to do so. Do not use lifts WC BCS BCS BCS **FIRE ACTION** 34 Science Netherat Office BCS INCLUSION Lower Prep Room 32 Science Room 5 Geography Office SLT Chem 33 Science Θ Humanities Room 6 Geography Room 10 (EAL) Office Room 7 Maths 31 30 Maths Room 51 SLT Office Room 8 6th Form Flexi-Area Maths 28 Maths Car Park Art 71 70 DT Prep Room ICT Room 74 Room 73 Room 72 Youth Centre 6th Form Free Zone Sports Hall 24 Food SLT 0 Huntsman Road Entrance ROOM 85 Site Mgr ROOM WC 170 6th Form STUDY ZONE Delivery Area 59 ICT Outdoor Construction Classroom The Forest Cafe HARD COURT ASSEMBLY POINT assembly point Fire -

## Example of the canteen lunch menu - available on the website.

#### This Week's Menu 2

Week 2	Monday	Tuesday	Wednesday	Thursday	Friday
CHEES .	Beef Bolognaise with spaghetti Garlic Bread	Chicken Korma with Rice & Naan Bread	Roasted Meat of the Day Chicken Drumstick	Pork/Chicken Sausages	Battered Cod or Chicken Goujons
	Vegetable Bolognaise with Spaghetti Garlic Bread	Mushroom Curry with Rice & Naan Bread	Vegetable Puff	Quorn Sausages	Cheese & Tomato Slice
EG OF HE DAY.	Coleslaw/Salad	Raita Yogurt Coleslaw/Salad	Roast Potatoes Broccoli Peas and Sweet Corn Carrots Gravy	Mash Potato, Peas And Gravy Coleslaw/Salad	French Fries Baked Beans
ab Go	Jacket Potato Pasta/Pizza Beef/Chicken Burgers Spicy Chicken Hot Eats Chicken & Rice Pot	Jacket Potato Pasta/Pizza Beef/Chicken Burgers Spicy Chicken Hot Eats	Jacket Potato Pasta/Pizza Beef/Chicken Burgers Spicy Chicken Hot Eats	Jacket Potato Pasta/Pizza Beef/ Chicken Burgers Spicy Chicken Hot Eats Chicken & Rice Pot	Selection Sandwiches/Roll
annote	Cake of the Day  Cookies  Brownies	Cake of the Day Cookies Brownies	Cake of the Day Cookies Brownies	Cake of the Day Cookies Brownies	Cake of the Day Cookies Brownies

#### This Week's Menu 2

Week 2	Monday	Tuesday	Wednesday	Thursday	Friday
CHEETS	Beef Bolognaise with spaghetti Garlic Bread	Chicken Korma with Rice & Naan Bread	Roasted Meat of the Day Chicken Drumstick	Pork/Chicken Sausages	Battered Cod or Chicken Goujons
	Vegetable Bolognaise with Spaghetti Garlic Bread	Mushroom Curry with Rice & Naan Bread	Vegetable Puff	Quorn Sausages	Cheese & Tomato Slice
EG OF HE DAY.	Colesiaw/Salad	Raita Yogurt Colesiaw/Salad	Roast Potatoes Broccoli Peas and Sweet Corn Carrots Gravy	Mash Potato, Peas And Gravy Coleslaw/Salad	French Fries Baked Beans
ab Go	Jacket Potato Pasta/Pizza Beef/Chicken Burgers Spicy Chicken Hot Eats Chicken & Rice Pot	Jacket Potato Pasta/Pizza Beef/Chicken Burgers Spicy Chicken Hot Eats	Jacket Potato Pasta/Pizza Beef/Chicken Burgers Spicy Chicken Hot Eats	Jacket Potato Pasta/Pizza Beef/ Chicken Burgers Spicy Chicken Hot Eats Chicken & Rice Pot	Selection Sandwiches/Rol
anned !	Cake of the Day  Cookies  Brownies	Cake of the Day  Cookies  Brownies	Cake of the Day Cookies Brownies	Cake of the Day  Cookies  Brownies	Cake of the Day  Cookies  Brownies

#### How can I cope with change?

It is important to look after yourself and continue to do the things that you enjoy and make you feel positive.

Get a good night's sleep.



Have a good bedtime routine.



Get some exercise and fresh air.





Remind yourself that you are trying your best and your best is always good enough.

Continue to do the hobbies you love.



Write an idea you can think of to cope with change.



Try
mindfulness
activities such
as colouring
and mindful
breathing.



# All about me




#### **About me:**

My name is:

Draw a picture of yourself.

Colour the crayon in your favourite colour.



Draw a picture of your favourite foods.



Draw a picture of your family.





#### **About my new school:**

My new school is called:


My new school logo is:

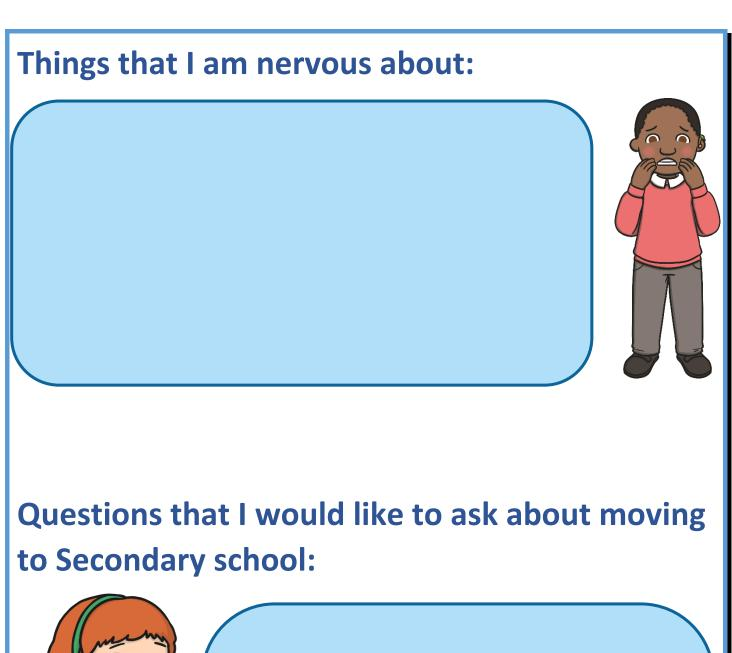



How I am feeling about moving to Secondary school:



Things that I am excited about:







#### TRUE OR FALSE?

Statement:	True or false:
You get detention for talking in lesson.	
The older students might steal your lunch	
money.	
No one will help me find my classroom if I	
get lost.	
You will get in trouble if you're not in the	
correct uniform.	
Teachers expect you to bring them snacks.	
You can get extra marks for cleaning the school.	
You move around the school to each lesson.	
You get in trouble for putting your hand up	
and asking questions.	
Your teachers like it if you're late to lesson.	
There are five lessons a day.	
You are allowed your phones out in lesson.	
You can access your homework online.	_

## How can you make new friends? Circle the ideas, which will make you a good friend.

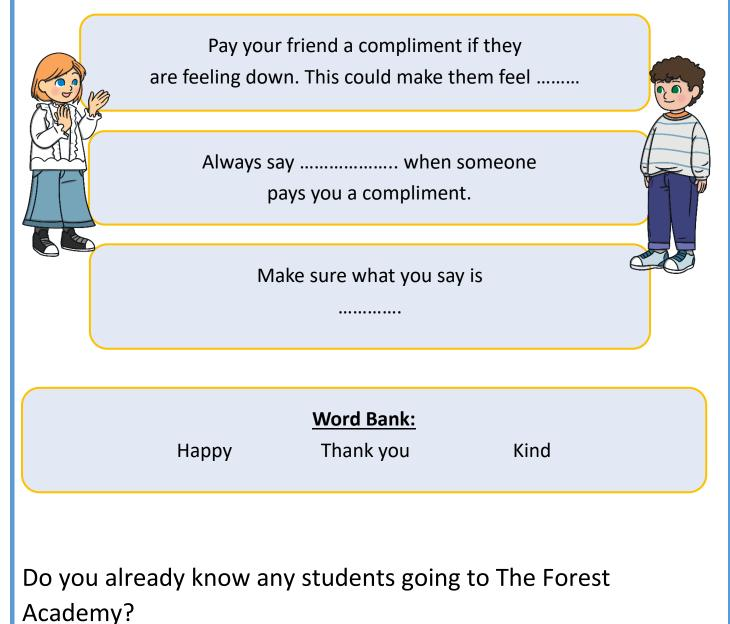


#### I will be a good friend by:

good friend by				
Sharing	Telling tales	Being selfish	Not listening	
Talking all the time	Talking about my favourite topics	Being kind	Taking turns	
Thinking about others	Arguing all the time	Stealing	Bullying	
Listening	Telling the truth	Telling lies	Getting my friends into trouble	
Being generous	Being myself	Being helpful	Learning to compromise	

### When you move to Secondary School, there are lots of new people.

Can you think of any ways to make friends? Fill in the gaps...





#### Learning the school day:

11 <sup>12</sup>	1 2
9 1	3 4
7 6	5

Registration	8.30am – 9.00am
Lesson 1	9.00am – 10.00am
Lesson 2	10.00am – 11.00am
Break	11.00am – 11.20am
Lesson 3	11.20am – 12.20pm
Lesson 4	12.20pm – 1.20pm
Lunch Time	1.20pm – 2.00pm
Lesson 5	2.00pm – 3.00pm

- 1) What time does the school day start?
- 2) What time does lesson four start?
- 3) What time does break time end?
- 4) How long is lunchtime?

#### **Travelling to school:**

Circle the method of transport that you will take to school.












I will need to leave my house at ..... am.



#### Can you follow the lines to get to school?



#### Preparing for the school day:



A good habit to get into is packing your school bag the night before, what items might you need?
Remember, on some days you may need your PE kit or the homework due in for that day.







Can you draw three more items you will need in your school bag?







#### **Key Staff at Secondary School:**

- The **Principle** is in charge of the whole school, they are also in charge of behaviour.
- Form Tutors are who register you during form time, give you notices and letters and are there to help you.
- **Subject teachers** teach specific subjects, you will have a different teacher for each subject.
- **Teaching assistants** are in lessons to help support students and work in small groups.
- Office Staff work in **reception**. They help you if you are late, unwell or need any help.

• **Kitchen staff** work in the canteen, they cook and serve food.

#### Who should I contact if...

I am feeling unwell in school?



I don't understand my homework?



I am not coming into school today due to illness?

I have a medical appointment?

I have a problem with another student?



I need to hand in my trip letter?

I am allergic to a certain food?



If you have an idea about how to make your school better?



#### An example timetable:

	1Mon	1Tue	1Wed	1Thu	1Fri	
	En	Ac	En	Mu	Fr	
1	NIY 20	SHO LIBRARY	NIY 20	ROB 2	SEC 83	
	Hi	Ac	Pe	Ar	En	
2	LOV 4	SHO LIBRARY	ENG SPORTS	CHA 79	NIY 20	
	Те	Ac	Te	Sc	Gg	
3	THS 73	SHO LIBRARY	THS 73	MIL 32	SMI 9	
	Fr	Ac	Ma	Pe	Sc	
4	SEC 83	SHO LIBRARY	DES 27	ENG SPORTS	MIL 18	
	Ma	Gg	Sc	En	Ma	
5	DES 27	SMI 9	MIL 34	NIY 20	DES 27	

	2Mon	2Tue	2Wed	2Thu	2Fri
	Ts	Ac	En	Pe	Fr
1	CHN 77	SHO LIBRARY	NIY 20	ENG SPORTS	SEC 83
	En	Ac	Ar	Sc	En
2	NIY 20	SHO LIBRARY	CHA 79	LSS 33	NIY 20
	Sc	Ac	It	Gg	Mu
3	LSS 33	SHO LIBRARY	FIL 58	SMI 9	ROB 2
	Fr	Ac	Hi	Ts	Hi
4	SEC 83	SHO LIBRARY	LOV 4	AMP 72	LOV 4
	Ma	Pe	Sc	Ma	Ma
5	DES 27	ENG SPORTS	LSS 33	DES 27	DES 27

AMP: Mr F A Amponsah
CHA: Miss M Charalambous
CHN: Mrs S K Channa
DES: Mrs B A A Desai
ENG: Miss T English
FIL: Mrs S A Filek
LOV: Ms K Love
LSS: Ms D Lesser

MIL: Mr M Millett
NIY: Mr A Niyazi
ROB: Mrs H J Roberson
SEC: Mrs A Seckleman
SHO: Mr A Shorey
SMI: Mrs D Smith
THS: Ms L Thomas

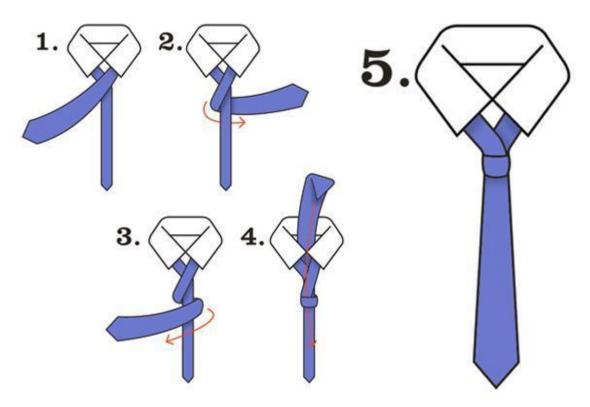
#### **How to read your Timetable:**

- The timetable rotates in sets of TWO weeks. You may not have the exact same lessons each week.
- The days of the week run across the top of the timetable.
- Lessons 1 to 5 run vertically down the side of the timetable.
- In each box there are three pieces of information:
- The subject, the teacher and the room number.
- At the bottom of the timetable, you will find your abbreviated teachers names in full.

#### **Example Timetable tasks:**

- Highlight all of the maths lessons on the timetable.
- How many history lessons do you have each week?
- Circle all of the English lessons.
- Which subject do you think Ts is?
- On what days should you bring your PE kit?

#### How to tie your tie – practice having a go!



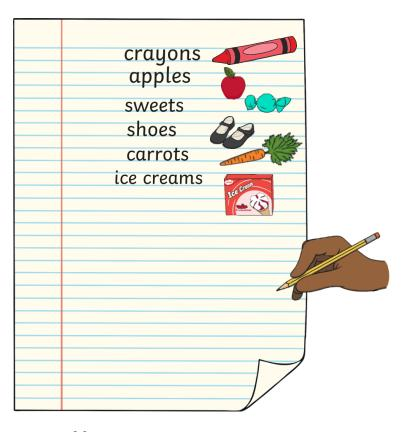
Have a go at the quiz on slide 17 of the PowerPoint!

Lastly – there will be a school video coming soon!


#### Let's get secondary school ready!

#### Can you complete the following Maths problems?

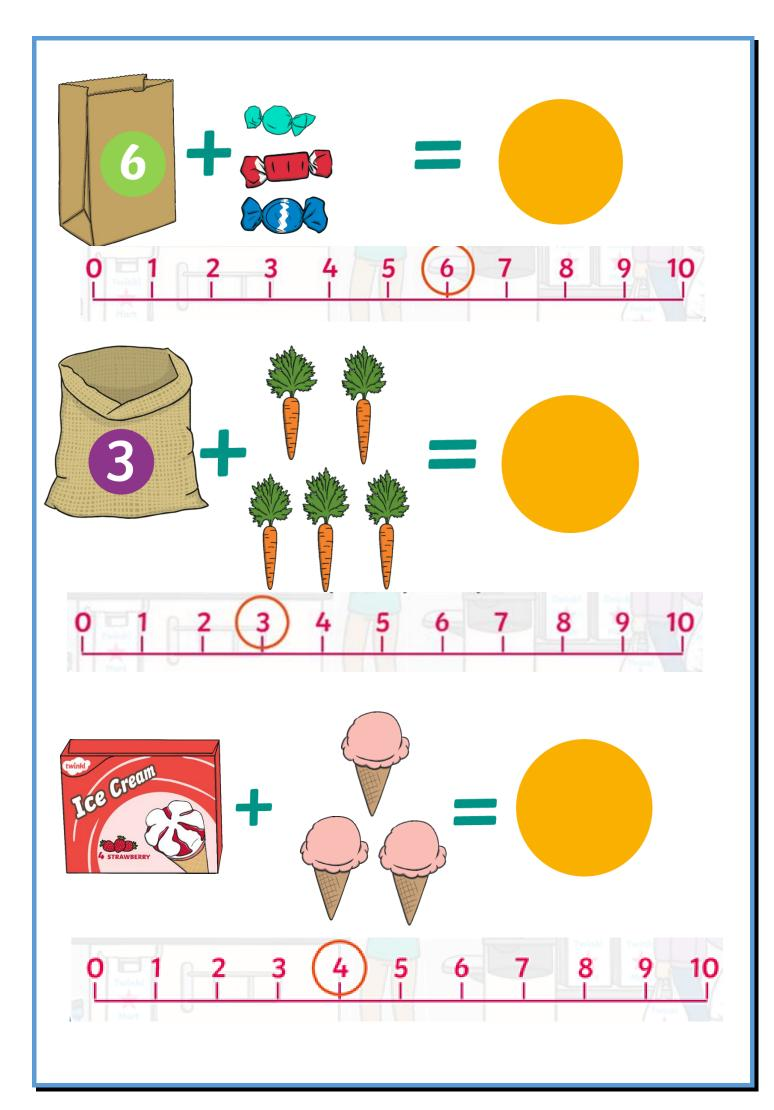
### Off to the shops! What will you buy first?



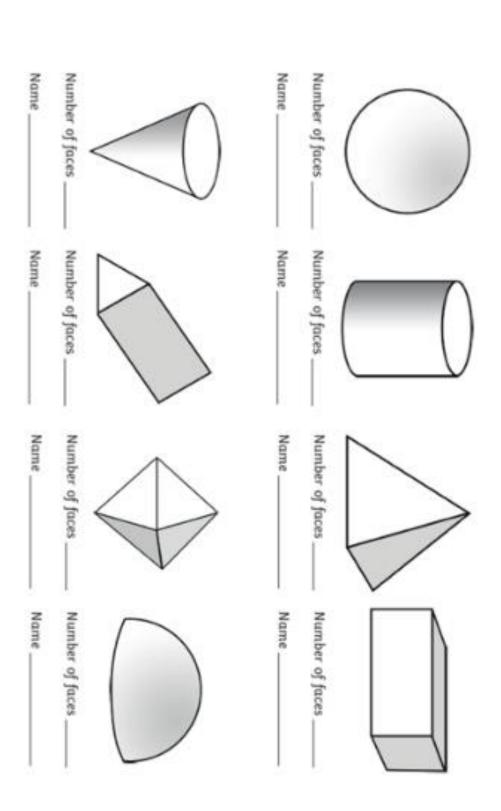
How many crayons have you bought?







## Name the 3D Shape



Can you complete the acrostic poem? G

#### Can you annotate this poem?

My butterflies are fluttering,
My words just will not stop stuttering.

My face is hot,

My hands are cold,

It is hard to hear what I have been told.

But I still walk,


I barely talk

Until I see my favourite friend, my nervous feelings start to end.

How does the speaker feel?

What images are created in this poem?

What do you think the speaker is talking about?



Now that you have had a chance to learn a little about your school, has it changed how you feel?

Circle how you feel now.














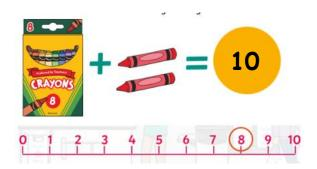


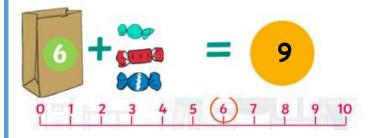


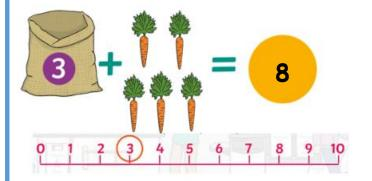


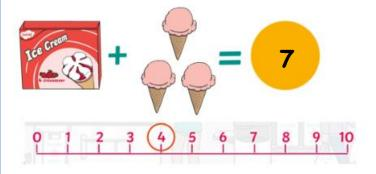


#### **Answers:**









$$1.9 \times 8 = 81$$

$$11.9 \times 9 = 81$$

1. 
$$9 \times 8 = 81$$
 11.  $9 \times 9 = 81$  21.  $10 \times 7 = 70$ 

$$2.10 \times 7 = 70$$

2. 
$$10 \times 7 = 70$$
 12.  $10 \times 3 = 30$  22.  $2 \times 2 = 4$ 

$$3.9 \times 11 = 99$$

$$3.9 \times 11 = 99$$
  $13.11 \times 7 = 77$   $23.2 \times 9 = 18$ 

$$23.2 \times 9 = 18$$

$$4.4 \times 6 = 24$$
  $14.4 \times 2 = 8$   $24.2 \times 6 = 12$ 

$$5.2 \times 7 = 14$$

5. 
$$2 \times 7 = 14$$
 15.  $6 \times 7 = 42$  25.  $6 \times 9 = 54$ 

$$25.6 \times 9 = 54$$

$$6.6 \times 8 = 48$$
  $16.8 \times 11 = 88$   $26.5 \times 5 = 25$ 

$$26.5 \times 5 = 25$$

$$7.9 \times 3 = 27$$

$$7.9 \times 3 = \underline{27}$$
  $17.6 \times 6 = \underline{36}$   $27.6 \times 2 = \underline{12}$ 

$$27.6 \times 2 = 12$$

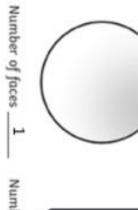
$$8.7 \times 5 = 35$$


8. 
$$7 \times 5 = 35$$
 18.  $4 \times 3 = 12$  28.  $7 \times 2 = 14$ 

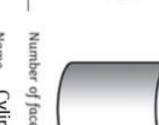
9. 
$$10 \times 6 = 60$$
 19.  $3 \times 9 = 27$  29.  $8 \times 2 = 16$ 

## Name the 3D Shape



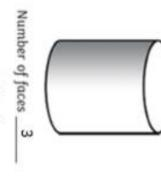





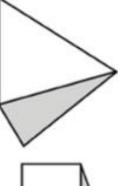




Sphere








Number of faces 6

Name Cuboid



Number of faces Cone 2

Name Triangular prism Number of faces 14



Number of faces 8



Number of faces 2

Name Regular octahedron Name Hemisphere